Home Child Project (PowerPoint)

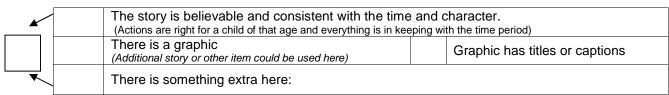
Name:



Name	Э		Age when they came to Canada	
Coun	try of origin		Year they came to Canada	
How	they became a hom	ne child	Type of work they did in Canada	
Has a	a picture or addition	al information	Uses large clear lettering	
[0 ✓ = 0]	[2 √ = 1]	[4 ✓ = 2]	[6 √ = 3] [8 √ = 4]	

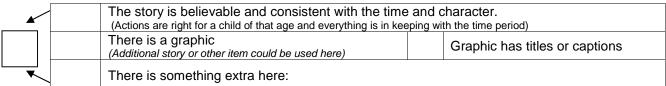
Life in the UK

1 2 3 4 There is enough information. (100 – 150 words) (This can be in one entry or over several entries but must be one section)	
---	--



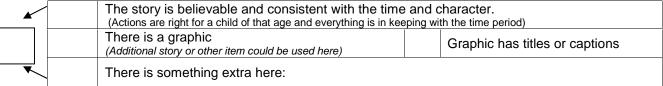
Voyage to Canada

1 <100	2 ~ 100	3 ~ 150	4 160 +	There is enough information. (100 – 150 words) (This can be in one entry or over several entries but must be one section)	
					_



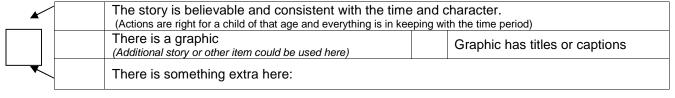
Early Life in Canada

1 <100	2 ~ 100	3 ~ 150	4 160 +	There is enough information. (100 – 150 words) (This can be in one entry or over several entries but must be one section)
	The eter	via baliav	abla and a	onsistent with the time and character



Later Life in Canada

1	2	3	4	There is enough information. (100 – 150 words) (This can be in one entry or over several entries but must be one section)
<100	~ 100	~ 150	160 +	



Home Child Project (PowerPoint) Name:

Overal	I
--------	---

0	1	2	Overall, I put a lot of effort into this project
0	1	2	I have added something extra:
	V	Vher lease t	e I could have improved on this project: De specific and give examples.
	V	Vher	e I did well on this project: pe specific and give examples.

Overall: